# Orona 3G

# Machine-room-less electrical gearless solutions (MRLG)

High efficiency for residential and public buildings for medium traffic. Optimum use of space and latest direct drive (gearless) technology. The standard solution.

Latest technology, affordable and functional.

### General specifications

16 floors					
1 front / 2 open through / 2 front & side					
Direct gearless (180 connections / hour)					
ARCA II controller, low energy microprocessor					
Automatic side-opening / Automatic central-opening					
700 / 800 / 900					
ons					
ons					
nsir					

Standard Optional

#### 1 MRL

Compact machine-room-less solution, with optional reduced headroom version.



#### 4 TRACTION ROPES

Orona small diameter ropes replace traditional steel ropes. As a result of their lighter weight, longer lifespan and greater flexibility, it is possible to use a more compact, efficient and eco-friendly gearless machine.

#### 2 OPTIMISED PASSENGER UNIT

Saves space, reduces weight, improves safety, and improves the installation process.



5 DRIVE

**\*** 

Compact, quiet, gearless, energy efficient, speed regulated (VVVF) permanent magnet electric motor.

#### ACCESIBLE SPACE BELLOW THE PIT

Adapts the lift to suit buildings which have an accessible space below the pit (optional).

#### 6 DOORS

ADAPTABILITY

[≣ħ] [√

Compact permanent magnet motor for fast, accurate and quiet door operation giving the most advanced performance. Advanced door opening and full height infra red door protection edges. Optional Solid Door for high flow situations.



ALC: N

With floor level indication to ensure fast, efficient and safe evacuation of passengers in the event of an emergency. As an option, the system can incorporate a fully-automatic rescue device to evacuate passengers in the event of a power failure.





[ 🖬 h j ]

ECO-EFFICIENCY

6

# Standard dimensions

Load / capacity		C		Lift shaft*									
		Car					Side-opening doors		Central-opening doors				
<b>İİİİ</b>	Q	AC	FC	PL	Entr	ances	AH1	FH <sup>2</sup>	AH	FH <sup>3</sup>	HF	HUP Last Floor	
Persons	Load	Width	Depth	Clear opening	Accessibility	No. of entrances	Width	Depth	Width	Depth	Pit		
	320 kg	825	1,100	700		1	1,325	1,350	1,600	1,300		3,400	
4						2 x 180 <sup>0</sup>		1,500		1,400			
							2 x 90 <sup>0</sup>	1,450	1,350				
6	450 kg	g 1,000				i	1	1 500	1,500	1 900	1,450		3,400
			1,250	1,250 800	1,250 800	2 x 180 <sup>0</sup>	1,500	1,650	1,800	1,550		(3,000) <sup>5</sup>	
							2 x 90 <sup>0</sup>	1,625	1,500			1,000	3,400
8	630 kg	1,100	1,400	900	iŁ	1	1,600	1,650	2 000	1,600	(850) <sup>4</sup>	3,400 (3,000) <sup>5</sup>	
						2 x 180 <sup>0</sup>		1,800	2,000	1,700			
						2 x 90 <sup>0</sup>	1,725	1,650				3,400	
		1,200	1,250	900	900 1 2 x 180 <sup>0</sup> 2 x 90 <sup>0</sup>	1	1,700	1,500	2,000	1,450			
						2 x 180 <sup>0</sup>	1,700	1,650		1,550			
						2 x 90 <sup>0</sup>	1,825	1,575					

1 Accessible space below the pit (counterweight with safety gear) add 50 mm to AH  $\,$ 

 $2\$  Shaft depth with door tracks projecting 60 mm on the landing

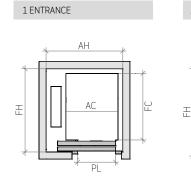
3 Shaft depth with door tracks projecting 40 mm on the landing

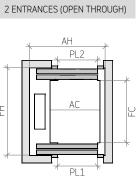
4 HF reduced pit optional 850 mm

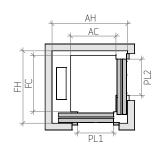
5 HUP minimun for internal car height (HC) of 2,100 mm (HUP = HC + 1,300) HUP reduced headroom optional only for 6 and 8 persons (HUP = HC + 900)

\* Minimum plumb measurements

# Layout

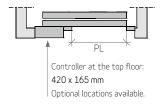




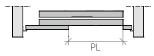


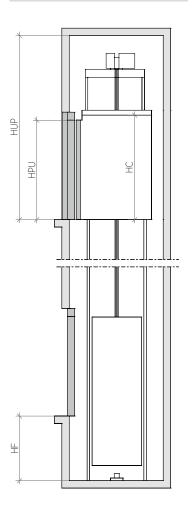
2 ENTRANCES (FRONT & SIDE)

CONTROLLER DETAIL



WIDE-FRAMED DOOR DETAIL





VERTICAL SECTION